

# Manufacturer: National Instruments

#### Board Assembly Part Numbers(Refer to Procedure 1 for identification procedure):

Part Number and Revision	Description
188825C-0xL or later	PCI-8430/2, PCI-8431/2
191868B-0xL or later	PCI-8432/2, PCI-8433/2
188829B-0xL or later	PCI-8430/4, PCI-8431/4
191871C-0xL or later	PCI-8432/4, PCI-8433/4
189564C-0xL or later	PXI-8430/2, PXI-8431/2
191050C-0xL or later	PXI-8432/2, PXI-8433/2
189675C-0xL or later	PXI-8430/4, PXI-8431/4
191874B-0xL or later	PXI-8432/4, PXI-8433/4

# **Volatile Memory**

Target Data	Туре	Size	Battery Backup	User <sup>1</sup> Accessible	System Accessible	Sanitization Procedure
None						

# Non-Volatile Memory (*incl. Media Storage*)

Target Data	Туре	Size	Battery Backup	User Accessible	System Accessible	SanitizationProcedure
Glue logic	CPLD	Intel	No	No	No	None
		EPM7064S				
Device configuration	EEPROM	64 Kbit	No	No	Yes	None

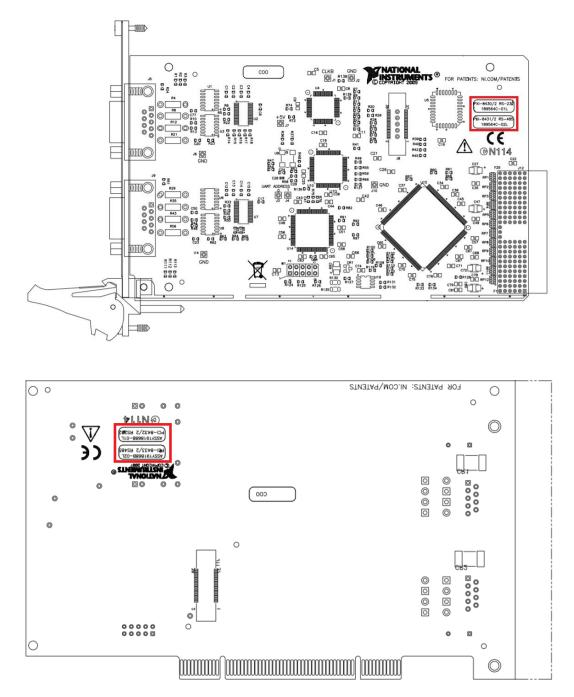
<sup>&</sup>lt;sup>1</sup> Refer to *Terms and Definitions* section for clarification of *User* and *System Accessible* 



## Procedures

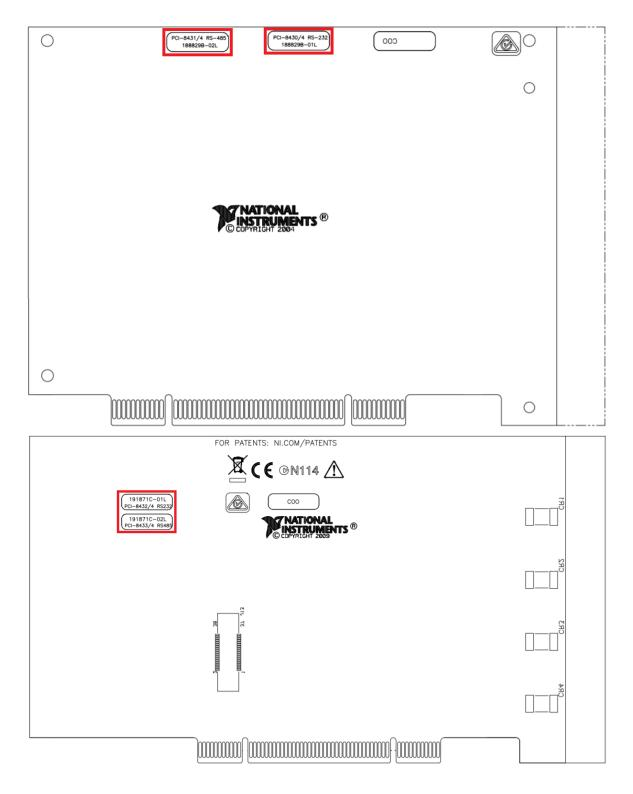
#### **Procedure 1–Board Assembly Part Number identification:**

To determine the Board Assembly Part Number and Revision, refer to the "Assy#" label applied to the surface of your product as marked by red on the drawing below. The Assembly Part Number should be formatted as "P/N: ######a-xyL" where "a" is the letter revision of the Board Assembly (eg. A, B, C...X) and the "xy" is the type definition (eg.: 01 = 8430 2-port, 02 = 8431 2-port).



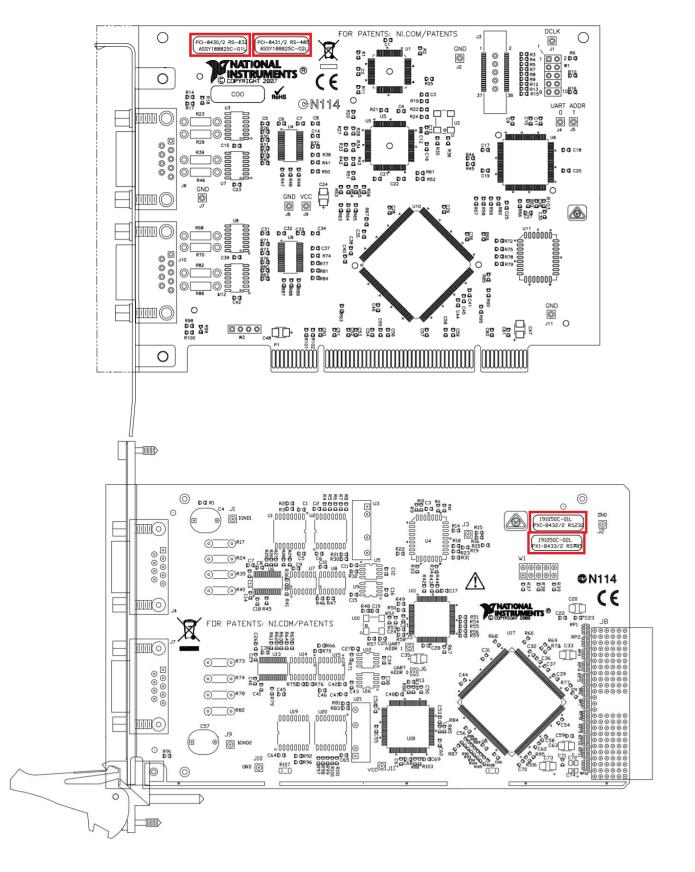
Notice: This document is subject to change without notice. For the most recent version, visit ni.com/manuals.





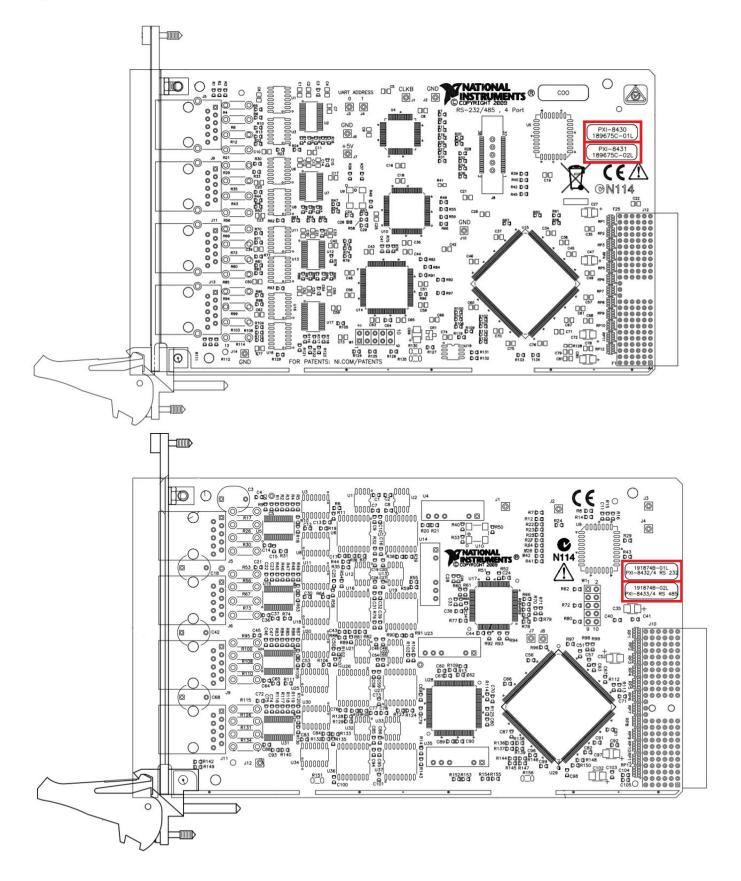
Notice: This document is subject to change without notice. For the most recent version, visit ni.com/manuals.





Notice: This document is subject to change without notice. For the most recent version, visit ni.com/manuals. Contact: 866-275-6964 support@ni.com





Notice: This document is subject to change without notice. For the most recent version, visit ni.com/manuals. Contact: 866-275-6964 support@ni.com



# **Terms and Definitions**

#### **Cycle Power:**

The process of completely removing power from the device and its components and allowing for adequate discharge. This process includes a complete shutdown of the PC and/or chassis containing the device; a reboot is not sufficient for the completion of this process.

#### **Volatile Memory:**

Requires power to maintain the stored information. When power is removed from this memory, its contents are lost. This type of memory typically contains application specific data such as capture waveforms.

#### **Non-Volatile Memory:**

Power is not required to maintain the stored information. Device retains its contents when power is removed. This type of memory typically contains information necessary to boot, configure, or calibrate the product or may include device power up states.

#### User Accessible:

The component is read and/or write addressable such that a user can store arbitrary information to the component from the host using a publicly distributed NI tool, such as a Driver API, the System Configuration API, or MAX.

#### System Accessible:

The component is read and/or write addressable from the host without the need to physically alter the product.

#### **Clearing:**

Per *NIST Special Publication 800-88 Revision 1*, "clearing" is a logical technique to sanitize data in all User Accessible storage locations for protection against simple non-invasive data recovery techniques using the same interface available to the user; typically applied through the standard read and write commands to the storage device.

### Sanitization:

Per *NIST Special Publication 800-88 Revision 1*, "sanitization" is a process to render access to "Target Data" on the media infeasible for a given level of effort. In this document, clearing is the degree of sanitization described.