COMPREHENSIVE SERVICES

We offer competitive repair and calibration services, as well as easily accessible documentation and free downloadable resources.

SELL YOUR SURPLUS

We buy new, used, decommissioned, and surplus parts from every NI series. We work out the best solution to suit your individual needs.

Sell For Cash Get Credit Receive a Trade-In Deal

OBSOLETE NI HARDWARE IN STOCK & READY TO SHIP

We stock New, New Surplus, Refurbished, and Reconditioned NI Hardware.



Bridging the gap between the manufacturer and your legacy test system.

0

1-800-915-6216



www.apexwaves.com

sales@apexwaves.com

All trademarks, brands, and brand names are the property of their respective owners.

Request a Quote



PCI-6521

NI 6521 Specifications

This document lists specifications for the NI 6521 device. All specifications are subject to change without notice. These specifications are typical at 25 °C unless otherwise noted.

CertificationUL listed Maximum working voltage Channel-to-channel 150 V Category II



Caution This module is rated for Measurement Category II and is intended to carry signal voltages no greater than 150 V. This module can withstand up to 1,500 V impulse voltage. Do not use this module for connection to signals or for measurements within Categories III or IV. Do not connect to MAINS supply circuits greater than 150 VAC. Refer to the NI 6520/6521 User Guide for more information about measurement categories.

When hazardous voltages (>42.4 V_{pk}/60 VDC) are present on any signal, all signals must be considered hazardous. Ensure that external wiring or any circuits connected to the device are properly insulated from human contact.



Caution This product must be used with special keyed cables and accessories. Refer to the Accessories section of this document and the 37-Pin High-Voltage Accessory Safety Kit Installation Guide shipped with your device for more information.



Caution The PCI-6521 must be installed in a PC that adequately grounds the front panel bracket to the chassis of the PC.



Caution Do *not* remove covers from the PCI-6521. Doing so can result in electrical shock or death.



Caution Use the PXI-6521 in a PXI chassis with properly installed PXI filler panels.

Do not remove the filler panels from the PXI-6521. Doing so can result in electrical shock or death.

Digital I/O

Number of channels16 (eight optically isolated digital input channels and eight non-latching relay output channels) Data transfers......Interrupts,

programmed I/O I/O connector......37-pin keyed male D-SUB

Isolated Inputs

Number of input channels8 (each bipolar and isolated from other channels) Configuration8-channel optically isolated digital inputs Input voltage range-30 VDC to 30 VDC, P0.X+ to P0.X-:



150 V, channel-to-earth1

¹ The voltage added on P0.X+ can reach up to 150 VDC. The voltage added on P0.X- can reach up to 150 VDC. However, the voltage drop from P0.X+ to P0.X- should be limited within ± 30 VDC.

Isolation

Channel-to-channel	60 VDC continuous1
Channel-to-bus	150 V continuous ²
Channel-to-earth	150 V continuous ³

Digital logic levels

Level	Min	Max
Input low voltage	0 VDC	±4 VDC
Input high voltage	±11 VDC	±30 VDC

Input current

11 V inputs	4.5 mA/channel max
30 V inputs	12.5 mA/channel max
Propagation delay	45 μs typ

Electromechanical Relay Outputs

Number of channels	8
Configuration	3-channel SPDT, non-latching; 5-channel SPST, non-latching
Relay types	3 non-latching SPDT (Form C), 5 non-latching SPST (Form A)
Power-on state	De-energized, default; user-programmable to de-energized or energized



Note The response time of programmable power-up states is 400 ms.

Default power-off state.....Relays de-energized

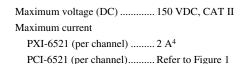


Caution The maximum switching current is limited by the maximum switching power, the maximum voltage, and must not exceed 60 W/60 VA.

Contact rating

Maximum switching power	60 W/60 VA
Maximum voltage (AC)	150 VAC, CAT II

¹ Verified by 620 Vrms dielectric withstand test, 5 s.



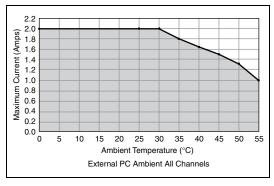


Figure 1. Maximum Current for Ambient Temperatures ≤55 °C

DC path resistance

Initial<0.2 Ω typ
End of life $\geq 1.0 \Omega$ typ
Relay operate time 2 ms typ 4 ms max
Expected relay life
Mechanical 100,000,000 cycles
Electrical
30 VDC, 1 ADC resistive 500,000 cycles
30 VDC, 2 ADC resistive 100,000 cycles

0.2 AAC resistive......300,000 cycles

0.5 AAC resistive......100,000 cycles

Power Requirement

125 VAC,

125 VAC.

PXI-6521

3.3 V (±5%)	100 mA max
5 V (±5%)	300 mA typ,
	500 mA max
PCI-6521	
5 V (±5%)	400 mA typ,
	600 mA max

² Verified by 1,400 Vrms dielectric withstand test, 5 s.

³ Verified by 850 Vrms dielectric withstand test, 5 s.

⁴ All relay channels—external PXI chassis ambient, up to 55 °C.

Physical Characteristics

PXI-6521

Dimensions	16 cm × 10 cm
	$(6.3 \text{ in.} \times 3.9 \text{ in.})$
Weight	150.0 g (5.0 oz)
PCI-6521	
Dimensions	
Weight	170.0 g (6.0 oz)

Pin Assignments

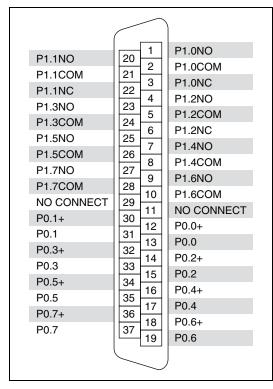


Figure 2. NI 6521 Pin Assignments

Accessories

71000001100		
(PXI-6521 Only) TB-2621, High-Voltage		
CAT II 150 V 37-Pin Front-Mounting		
PXI Terminal Block779444-01		
SH37F-37M-2 37-Pin Female-to-Male		
Shielded I/O Cable, 2 m778621-02		
SH37F-37M-1 37-Pin Female-to-Male		
Shielded I/O Cable, 1 m778621-01		

CB-37F-HVD 37-Pin High-Voltage DIN Rail Mountable Terminal Block779491-01
37-Pin High-Voltage Accessory Safety Kit779445-01
TB-37F-37CP 37-Pin
Crimp and Poke Terminals779185-01

Environmental

The NI 6521 device is intended for indoor use only.

Operating Environment

Ambient temperature range	.0 to 55 °C	
	(tested in accordance with	
	IEC-60068-2-1 and	
	IEC-60068-2-2)	
Relative humidity range10 to 90%,		
	noncondensing (tested in accordance with	
	IEC-60068-2-56)	
Altitude	.2,000 m (at 25 °C	
	ambient temperature)	
Pollution Degree	.2	

Storage Environment

Ambient temperature range	–20 to 70 °C
	(tested in accordance with
	IEC-60068-2-1 and
	IEC-60068-2-2)
Relative humidity range	5 to 95%, noncondensing
	(tested in accordance with
	IEC-60068-2-56)

Shock and Vibration (PXI-6521 Only)

Operational shock	30 g peak, half-sine,
	11 ms pulse
	(tested in accordance with
	IEC-60068-2-27; test
	profile developed in
	accordance with
	MIL DDE 20000E)

Random vibration

Operating	5 to 500 Hz, 0.3 grms
Nonoperating	5 to 500 Hz. 2.4 grms

Random vibration is tested in accordance with IEC-60068-2-64. The nonoperating test profile exceeds the requirements of MIL-PRF-28800F, Class 3.

Safety

This product meets the requirements of the following standards of safety for electrical equipment for measurement, control, and laboratory use:

- IEC 61010-1, EN 61010-1
- UL 61010-1, CSA 61010-1



Note For UL and other safety certifications, refer to the product label or the *Online Product Certification* section.

Electromagnetic Compatibility

This product meets the requirements of the following EMC standards for electrical equipment for measurement, control, and laboratory use:

- EN 61326 (IEC 61326): Class A emissions; Basic immunity
- EN 55011 (CISPR 11): Group 1, Class A emissions
- AS/NZS CISPR 11: Group 1, Class A emissions
- FCC 47 CFR Part 15B: Class A emissions
- ICES-001: Class A emissions



Note For the standards applied to assess the EMC of this product, refer to the *Online Product Certification* section.



Note For EMC compliance, operate this device with shielded cabling.

CE Compliance $\subset \in$

This product meets the essential requirements of applicable European Directives as follows:

- 2006/95/EC; Low-Voltage Directive (safety)
- 2004/108/EC; Electromagnetic Compatibility Directive (EMC)

Online Product Certification

Refer to the product Declaration of Conformity (DoC) for additional regulatory compliance information. To obtain product certifications and the DoC for this product, visit ni.com/certification, search by model number or product line, and click the appropriate link in the Certification column.

Environmental Management

NI is committed to designing and manufacturing products in an environmentally responsible manner. NI recognizes that eliminating certain hazardous substances from our products is beneficial to the environment and to NI customers.

For additional environmental information, refer to the *NI* and the Environment Web page at ni.com/environment. This page contains the environmental regulations and directives with which NI complies, as well as other environmental information not included in this document.

Waste Electrical and Electronic Equipment (WEEE)



EU Customers At the end of the product life cycle, all products must be sent to a WEEE recycling center. For more information about WEEE recycling centers, National Instruments WEEE initiatives, and compliance with WEEE Directive 2002/96/EC on Waste Electrical and Electronic Equipment, visit ni.com/environment/weee.

电子信息产品污染控制管理办法 (中国 RoHS)



中国客户 National Instruments 符合中国电子信息产品中限制使用某些有害物质指令 (RoHS)。关于 National Instruments 中国 RoHS 合规性信息,请登录 ni.com/environment/rohs_china。 (For information about China RoHS compliance, go to ni.com/environment/rohs_china.)

Where to Go for Support

The National Instruments Web site is your complete resource for technical support. At ni.com/support you have access to everything from troubleshooting and application development self-help resources to email and phone assistance from NI Application Engineers.

A Declaration of Conformity (DoC) is our claim of compliance with the Council of the European Communities using the manufacturer's declaration of conformity. This system affords the user protection for electromagnetic compatibility (EMC) and product safety. You can obtain the DoC for your product by visiting ni.com/certification. If your product supports calibration, you can obtain the calibration certificate for your product at ni.com/calibration.

National Instruments corporate headquarters is located at 11500 North Mopac Expressway, Austin, Texas, 78759-3504. National Instruments also has offices located around the world to help address your support needs. For telephone support in the United States, create your service request at ni.com/support and follow the calling instructions or dial 512 795 8248. For telephone support outside the United States, contact your local branch office:

Australia 1800 300 800, Austria 43 662 457990-0, Belgium 32 (0) 2 757 0020, Brazil 55 11 3262 3599, Canada 800 433 3488, China 86 21 5050 9800, Czech Republic 420 224 235 774, Denmark 45 45 76 26 00, Finland 358 (0) 9 725 72511, France 01 57 66 24 24, Germany 49 89 7413130, India 91 80 41190000, Israel 972 3 6393737, Italy 39 02 41309277, Japan 0120-527196, Korea 82 02 3451 3400, Lebanon 961 (0) 1 33 28 28, Malaysia 1800 887710, Mexico 01 800 010 0793, Netherlands 31 (0) 348 433 466, New Zealand 0800 553 322, Norway 47 (0) 66 90 76 60, Poland 48 22 328 90 10, Portugal 351 210 311 210, Russia 7 495 783 6851, Singapore 1800 226 5886, Slovenia 386 3 425 42 00, South Africa 27 0 11 805 8197, Spain 34 91 640 0085, Sweden 46 (0) 8 587 895 00, Switzerland 41 56 2005151, Taiwan 886 02 2377 2222, Thailand 662 278 6777, Turkey 90 212 279 3031. United Kingdom 44 (0) 1635 523545

National Instruments, NI, ni.com, and LabVIEW are trademarks of National Instruments Corporation. Refer to the *Terms of Use* section on ni.com/legal for more information about National Instruments trademarks. Other product and company names mentioned herein are trademarks or trade names of their respective companies. For patents covering National Instruments products/technology, refer to the appropriate location: **Help»Patents** in your software, the patents.txt file on your media, or the *National Instruments Patent Notice* at ni.com/patents.